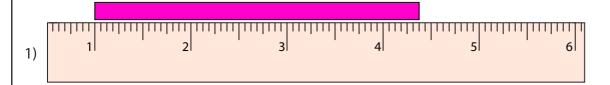
## **Measuring Bars**

One-sixteenth: S1

16

15

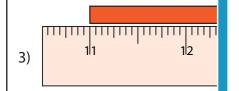
Measure the length of each bar.



ir



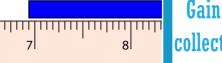
\_\_\_\_\_ in



4)

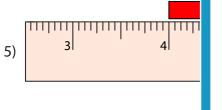
## **PREVIEW**

\_\_\_\_\_ i



Gain complete access to the largest collection of worksheets in all subjects!

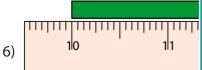
\_\_\_\_\_ ir



Members, please log in to download this worksheet.

Not a member?
Please sign up to
gain complete
access.

\_\_\_\_\_ iı



www.mathworksheets4kids.com

\_\_\_\_\_ in

7) 11 21 31 41 51 61
----------------------

\_\_\_\_\_ in

3)	113	14	1/5	116	117	18

\_\_\_\_\_ in

16

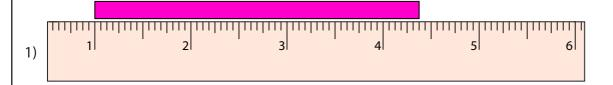
15

## **Answer key**

**Measuring Bars** 

One-sixteenth: S1

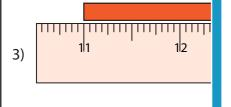
Measure the length of each bar.



 $\frac{3\frac{3}{8}}{}$  in



 $2^{\frac{1}{8}}$  in



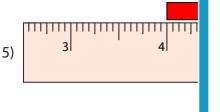
4)

## **PREVIEW**

3<sup>7</sup>/<sub>8</sub> ir

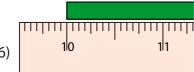


5 16\_\_\_\_ in



Members, please log in to download this worksheet. Not a member?
Please sign up to
gain complete
access.

1<sup>15</sup>/<sub>16</sub> ji



www.mathworksheets4kids.com

4 7/16 in

4<u>5</u> in



2<sup>3</sup>/<sub>16</sub> in